



Annual Report Letter from Mark Schreiber, Superinte	enden	t	
Park & Recreation Board & Staff		Page	1
Park Facilities		Page	2
Park Map		Page	3
Shelter Report		Page	4
Cummings Lodge, Gazebo & Unity Park Rental & Usage Reports		Page	5
Civic Auditorium Rental Report		Page	6
Capital Improvements		Page	7
Appropriations		Page	8
Civic Non-Reverting		Page	9
Non-Reverting		Page	10
Recreation Non-Reverting		Page	11
Beechwood Golf Course Report		Page	12, 13, 14
General Fund		Page	15
Recreation Statistics		Page	16, 17
Beechwood Recreation Statistics		Page	18
Recreation Program Personnel		Page	19, 20
Recreation Tournaments		Page	21
Departmental Sponsored Awards		Page	22
Recreational Sponsorships & Contributions		Page	23, 24
WinterFest 2023		Page	25
LakeFest 2023		Page	26
Volunteers		Page	27
Park Board Meeting Attendance		Page	28
Recognitions/Contributions		Page	29



Park and Recreation Board

Mitch Feikes, President Nicole Messacar, Vice President Roberta Mumaw, Secretary* Joseph Ault Denise Bealor Karen Ellison Jake Huelat

*denotes non-voting member

Park and Recreation Staff

Mark Schreiber - Park Superintendent Pamela Carroll - Recreation Director Suzanne Wireman - Assistant Director Brett Binversie - Civic Auditorium/City Events Director Kyle Cashmer - Beechwood Golf Professional Brandon Goers - Assistant Beechwood Golf Professional Jace Peterson - Beechwood Golf Course Director Roberta Mumaw - Park Office Manager Tabitha Aguilar - Park Office Administrative Assistant Dawn Prater - Civic Auditorium Administrative Assistant





Park Facilities

The Department as a whole has over 800 acres of park facilities with:

1 - Activity Center for Older Adults

1 - Amphitheater

18 - Baseball and Softball Diamonds (5 lighted)

2 - Boardwalks

3 - Boat Launching Ramps

1 - Kayak Launch

8 - Kayak Rentals

1 - Civic Auditorium Facility

- 4 Dedicated Pickleball Courts
 - 1 Fishing Pier

4 - Fitness/Nature Trails (Fox, Kesling, Soldiers & Allesee Parks)

1 - Gazebo

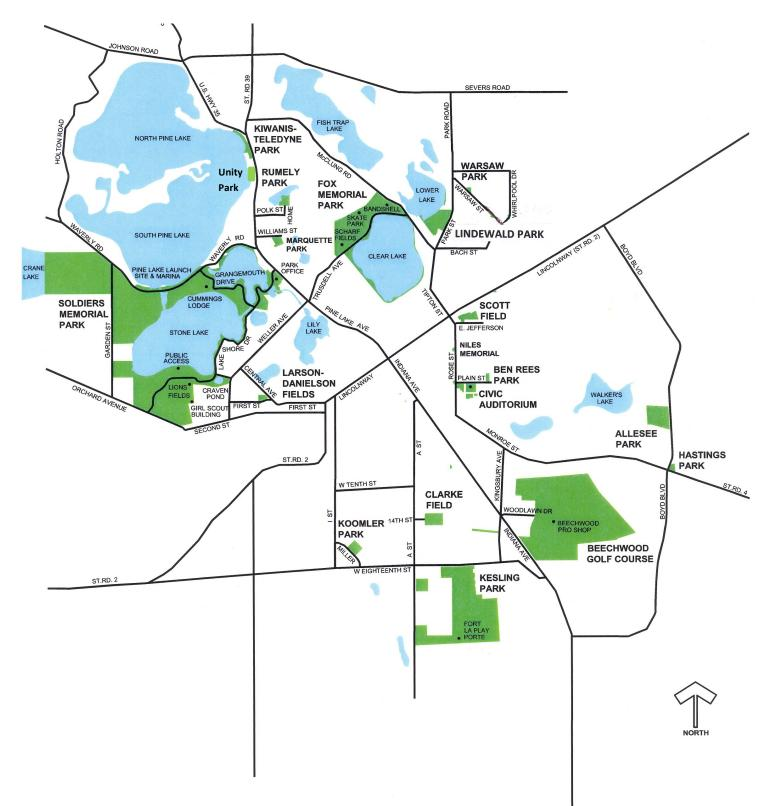
1 - 18-hole Golf Course

1 - 9-hole Disc Golf Course

- 2 Handball/Racquetball Courts
- 12 Horseshoe Courts (lighted)
- 2 Indoor Shelters (Cummings Lodge & First Street Building)
 - 1 Kayak Locker Unit (16 individual lockers)
 - 4 Maintenance Buildings
 - 3 Multiuse Trails (Chessie, Clear Lake & Stone Lake)
 - 1 Outdoor Fitness Court
 - 6 Outdoor Musical Instruments
 - 20 Parking Areas (paved)
 - 13 Parking Areas (stone)

23 - Picnic Shelters

- 12 Playground Areas plus Fort La Play Porte
- 16 Public Parks, plus 8 Other Park Properties



Park Rental Report Picnic Shelter Rental Report

		Reservations	<u>.</u>	Attendance
Soldiers Merr				
J	laycee Shelter	2		130
Charles W. Li	ndewald Park			
ŀ	Henry Belzowski Shelter	29		1,545
Fox Memoria	l Dark			
	Shelter #1	14		817
	Shelter #2	3		95
	Shelter #3	2		95 125
	Shelter #4	5		125
	Dennis F. Smith Amphitheater	29	Arts in the Park	16,100
L	Jennis F. Smith Amphitheater	29		500
		3	Department/City Events LakeFest	8,000
		4	Paid Rentals	1,500
		4	Paid Rentais	1,500
Kesling				
-	Shelter #1	11		325
	Shelter #2	43		1,653
	Shelter #3	17		670
9	Shelter #4	31		2,965
Kiwanis/Teleo	dype Dark			
	Shelter	4		160
2	סופונפו	4		100
2	2023 Totals	199		34720

	Reservations	Attendance
2022	234	29,642
2023	199	34,720
Difference	-35	5,078

Park Rental Report cont'd Cummings Lodge Rental Report

	Department/City Use *No Charge	Paid Rentals
2022	69	94
2023	30	95
Difference	-39	1

	Reservations	Attendance
2022	103	7,672
2023	102	10,077
Difference	-1	2,405

Rotary Honor Gazebo Rental Report

	Reservations	Attendance
2022	3	150
2023	2	150
Difference	-1	0

Unity Park Usage Report

	Reported Events	Attendance
2022	3	150
2023	2	190
Difference	-1	40

The La Porte Civic Auditorium Rental Report

2023 Civic Rental Report						
	Events	Attendance				
Main Floor	263	49,020				
Lower Level	198	4,420				
Entire Building	9	22,200				
	Reservations	Attendance				
2022	505	75,640				
2023	565	74,695				

The building was used 203 times for Park Department sponsored events and 4 times for events sponsored by the City of La Porte.



Capital Improvements Park Department

Added gravel to parking lot at Lindewald Park Stone Lake Boat Launch parking lot graded and paved Renovated Kesling Park Walking Trail and parking lot Parking lots and access drive paved at Fox Park Clear Lake Trail extended from McClung Road to Hoelocker Drive Beach access mats installed at Stone Lake Beach Beach sand added to Stone Lake Beach Basketball goals at Fox Park

Capital Improvements La Porte Civic Auditorium

Purchased and installed new seating, handrails with lighting and stairwells

Installed new HVAC System

Purchased new water softener

Stage Curtains

Stage Risers

Purchased and installed new bottle coolers and ice machine freezers and refrigerators

Capital Improvements

Beechwood Golf Course

New Construction of 17th hole fairway bunker Purchased John Deere fairway mower Purchased John Deere rough mower Purchased John Deere aerator





2023 Appropriations

	BEECH	WOOD GOLF CO	URS	SE				
	cumbered Ap	propriation	D	Disbursements	Tra	nsfers/Reduction		Balance
111 - Salaries	\$	307,477.00	\$	320,652.01	\$	14,100.00	\$	924.99
121-PERF	\$	43,700.00	\$	27,767.87	\$	(15,700.00)	\$	232.13
122-FICA	\$	23,600.00	\$	24,330.83	\$	800.00	\$	69.17
123-Unemployment 211-Office Supplies 221-Operating Supplies	\$ \$ \$,	\$ \$ \$	- 1,329.08 41,073.60	\$ \$ \$	(1,000.00) - 7,000.00	\$ \$ \$	- 170.92 5,176.40
231-Repair/Maint Supplies	\$	8,000.00	\$	6,122.38	\$	(1,000.00)	\$	877.62
241-Other Supplies	\$	48,000.00	\$	47,585.64	\$	-	\$	414.36
315-Professional Services 315-0 MSP Monthly IT	\$ \$	13,700.00 3,180.00	\$ \$	10,054.82 3,180.00	\$ \$	(3,500.00)	\$ \$	145.18 -
321-Comm/Transp	\$	7,000.00	\$	9,292.31	\$	2,300.00	\$	7.69
331-Printing/Advertising	\$	3,000.00	\$	1,891.98	\$	(1,000.00)	\$	108.02
351-Utilities	\$	26,000.00	\$	19,995.13	\$	(4,000.00)	\$	2,004.87
361-Repair/Maintenance	\$	14,000.00	\$	11,813.96	\$	(1,000.00)	\$	1,186.04
391-Other Services	\$	21,000.00	\$	21,277.41	\$	3,000.00	\$	2,722.59
	\$	560,407.00	\$	546,367.02	\$	-	\$	14,039.98

	CIVIC A	UDITORIUM				
	Ap	propriation	Disbursement	Tra	nsfers/Reduction	Balance
111 - Salaries	\$	115,411.00	\$ 103,584.50	\$	(5,500.00)	\$ 6,326.50
121-PERF	\$	16,400.00	\$ 9,561.67	\$	(3,400.00)	\$ 3,438.33
122-FICA	\$	8,900.00	\$ 7,628.78	\$	-	\$ 1,271.22
211-Office Supplies	\$	1,000.00	\$ 825.22	\$	-	\$ 174.78
221-Operating Supplies	\$	5,000.00	\$ 4,921.16	\$	-	\$ 78.84
231-Repair/Maint Supplies	\$	3,500.00	\$ 2,960.49	\$	-	\$ 539.51
241-Other Supplies	\$	1,000.00	\$ 961.70	\$	-	\$ 38.30
315-Professional Services	\$	15,000.00	\$ 11,731.90	\$	-	\$ 3,268.10
315-001 Monthly IT	\$	4,020.00	\$ 4,020.00			
321-Comm/Transp	\$	5,800.00	\$ 8,193.20	\$	3,400.00	\$ 1,006.80
331-Printing/Advertising	\$	2,000.00	\$ 504.39	\$	-	\$ 1,495.61
351-Utilities	\$	-	\$ -	\$	-	\$ -
361-Repair/Maintenance	\$	12,000.00	\$ 17,290.51	\$	5,500.00	\$ 209.49
441-Equipment	\$	-	\$ -	\$	-	\$ -
	\$	190,031.00	\$ 172,183.52	\$	-	\$ 17,847.48

	PARK	AND RECREATIO	N				
	A	ppropriation		Disbursement	Trar	sfers/Reduction	Balance
111 - Salaries	\$	777,665.00	\$	738,006.60	\$	(29,500.00)	\$ 10,158.40
121-PERF	\$	92,100.00	\$	88,969.30	\$	-	\$ 3,130.70
122-FICA	\$	59,500.00	\$	54,960.97	\$	-	\$ 4,539.03
123-Unemployment	\$	2,500.00	\$	-	\$	-	\$ 2,500.00
211-Office Supplies	\$	2,500.00	\$	2,296.74	\$	-	\$ 203.26
221-Operating Supplies	\$	30,000.00	\$	49,044.46	\$	20,500.00	\$ 1,455.54
231-Repair/Maint Supplies	\$	16,500.00	\$	16,473.80	\$	-	\$ 26.20
241-Other Supplies	\$	15,000.00	\$	16,836.11	\$	2,000.00	\$ 163.89
315-Professional Services	\$	13,000.00	\$	17,975.47	\$	5,000.00	\$ 24.53
315-001 Monthly IT	\$	8,880.00	\$	8,880.00			
321-Comm/Transp	\$	8,500.00	\$	10,493.48	\$	2,000.00	\$ 6.52
331-Printing/Advertising	\$	3,500.00	\$	2,930.90	\$	-	\$ 569.10
351-Utilities	\$	34,500.00	\$	32,401.45	\$	-	\$ 2,098.55
361-Repair/Maintenance	\$	27,625.00	\$	26,996.63	\$	-	\$ 628.37
520 - Transfers	\$	-	\$	17,771.39	\$	-	\$ (17,771.39)
441-Equipment	\$	-			\$	-	\$ -
	\$ - \$	1,091,770.00	\$	1,084,037.30	\$	-	\$ 7,732.70

Civic Non-Reverting

					2023
	2022				Year Ending
	Balance	Receipts	Di	sbursements	Balance
Building Rental		\$ 58,302.02			
Concerts		\$ 282,332.98			
La Porte Events		\$ 81,242.80			
Christmas Market		\$ 5,206.87			
La Pour		\$ 14,032.02			
NIBC		\$ 90,365.65			
Bar Revenue		\$ 184,936.03			
Concessions		\$ 21,535.45			
Stage (lights, hoop & deco, sound, operator, acoustic shell)		\$ 6,137.50			
Linens		\$ 5,541.76			
Misc. (clean up fees, tech fees, gossamer hanging fees)		\$ 16,775.00			
Security Deposits		\$ 3,212.50			
Director's Salary		\$ 19,066.00			
Concerts (contracts, hotels, catering, ticket/poster printing)			\$	243,158.64	
La Porte Events			\$	35,701.41	
Christmas Market			\$	2,235.90	
La Pour			\$	10,476.17	
NIBC			\$	71,315.32	
Payroll / Event Staff			\$	154,749.55	
Security Deposit Refunds			\$	4,041.86	
Linens			\$	12,011.68	
Alcohol/Bar Supplies			\$	72,968.89	
Concessions			\$	7,820.88	
Advertising			\$	31,113.56	
Building (Equipment, misc)			\$	68,861.40	
Utilities			\$	35,614.53	
Тах			\$	30,043.04	
Misc. (Supplies, Certificates, Uniforms, Dumpster Fee)			\$	14,151.19	
Grand Totals	\$ 334,821.23	\$	\$	794,264.02	\$
December Credit Card Sales Not included (will be posted in J	an)	\$ 19,885.59			

adjusted true sales 2023

▶ 19,000.05

\$ 808,572.17

Year End Balances		ga	ain	Payout (salary contr.)	
Civic Auditorium - Irrevocable Trust	\$ 249,543.58	\$	28,622.85	\$ (5,902.65) \$ 2	272,263.78
Civic Auditorium - Eleanor Fox Fund	\$ 99,805.46	\$	4,531.21	\$ 1	104,336.67
Civic Auditorium - Non Reverting Operating Fund	\$ 334,821.23			\$ 3	329,243.79

Non-Reverting

PARK DEPARTMENT

	2022			2023
	Balance	Receipts	Disbursements	Year Ending Balance
Cummings Lodge	\$ 81,396.37	\$ 45,316.79	\$ 20,705.10	\$ 106,008.06
Donations	\$ 11,955.39	\$ 6,822.00	\$ 2,296.54	\$ 16,480.85
Foodie Tuesdays	\$ 1,183.04	\$ 803.82	\$ 490.00	\$ 1,496.86
Insurance Claims - Vandalism	\$ 511.87	\$ -	\$ -	\$ 511.87
Ice Rink	\$ (1,605.76)	\$ 8,842.43	\$ 32,254.12	\$ (25,017.45)
Kayak Locker Rentals	\$ (28,521.63)	\$ 4,200.00	\$ 628.31	\$ (24,949.94)
Lakefest	\$ 1,997.73	\$ 119,405.93	\$ 110,210.81	\$ 11,192.85
Misc.	\$ 6,772.32	\$ 10,938.94	\$ 8,189.30	\$ 9,521.96
Monthly Credit Card Fees	\$ (3,224.15)	\$ -	\$ 2,459.33	\$ (5,683.48)
Shelters	\$ 31,008.80	\$ 16,011.06	\$ 9,755.75	\$ 37,264.11
GRAND TOTALS	\$ 101,473.98	\$ 212,340.97	\$186,989.26	\$ 126,825.69

PARK NON REVERTING CAPITAL FUND

2022			2023
Balance	Receipts	Disbursements	Year Ending Balance
\$ 8,463.74	\$ -	\$ -	\$ 8,463.74

BEECHWOOD NON REVERTING CAPITAL FUND

2022			2023
Balance	Receipts	Disbursements	Year Ending Balance
\$ 19,933.75	\$ 17,771.39	\$ 35,392.00	\$ 2,313.14

BEECHWOOD GOLF COURSE

Non Reverting

	20	22		_			2023
	Bala	nce	Receipts		isburse- ments	Yea	r Ending Balance
Donations	\$	1,927.49		\$	-	\$	1,927.49
Elec. Cart/Trail Fees	\$	1,140.00	\$ -	\$	-	\$	1,140.00
Lockers/Pavilion	\$	3,374.67	\$ 1,242.00	\$	1,317.50	\$	3,299.17
Tee Sign Advertisement	\$	11,990.40	\$ 900.00	\$	-	\$	12,890.40
GRAND TOTALS	\$	18,432.56	\$ 2,142.00	\$	1,317.50	\$	19,257.06

KIWANIS-TELEDYNE PARK

	2022 Balance	Receipts	5 Disburseme	2023 ents Year Ending Balance
\$	2,266.10	¢ -	\$ _	\$ 2,266.10
Ψ	2,200.10	Ψ	Ψ	φ 2,200.10

Recreation Non-Reverting

		2023						2023
		Beginning		Receipts	D	isbursements		Final
Aerobics/Yoga	\$	2,573.53	\$	4,737.00	\$	3,404.00	\$	3,906.53
Art Camp	\$	8,975.97	\$	6,963.33	\$	3,978.17	\$	11,961.13
Barre	\$	175.00	\$	570.00	\$	285.00	\$	460.00
Basketball	\$	3,366.78	\$	9,985.00	\$	10,338.84	\$	3,012.94
Bike Ride	\$	3,681.50	\$	1,464.00	\$	1,219.11	\$	3,926.39
Boy's Baseball	\$	(878.94)	\$	30,290.81	\$	26,645.96	\$	2,765.91
Ceramics	\$	(341.85)	\$	-	\$	-	\$	(341.85)
Clarke Field User Fee	\$	2,634.98	\$	-	\$	-	\$	2,634.98
Concessions	\$	10,045.20	\$	38,650.69	\$	37,300.98	\$	11,394.91
Dance	\$	3,742.03	\$	1,925.00	\$	1,265.00	\$	4,402.03
Drawing	\$	22.30	\$	-	\$	-	\$	22.30
Fast Pitch	\$	1,924.54	\$	6,364.95	\$	5,723.65	\$	2,565.84
Field Improvements	\$	32,943.22	\$	2,125.00	\$	-	\$	35,068.22
Field Maintenance	\$	243.37	\$	13,855.00	\$	13,303.18	\$	795.19
Forfeit Fees	\$	1,804.75	\$	-	\$	-	\$	1,804.75
Girl's Softball	\$	4,595.04	\$	10,464.71	\$	11,773.58	\$	3,286.17
Gymnastics	\$		\$	12,045.00	\$	7,674.96	\$	4,370.04
Junior Baseball	\$	8,234.50	\$	12,712.63	\$	11,493.29	\$	9,453.84
Kesling Ball Dia. User Fee	\$	6,104.52	\$	400.00	-		\$	6,504.52
Kesling Farm Rental	\$	425.00	\$		\$	_	\$	425.00
Kesling Soccer Use Fee	\$	11,860.25	\$	1,500.00	\$	_	\$	13,360.25
Lions Field Advertisement	\$	-	\$	-	\$	_	\$	-
Lions Field User Fee	\$	425.00	\$	_	\$	_	\$	425.00
Misc. Programs	\$	2,083.28	\$	488.50	\$	354.08	\$	2,217.70
Moryl Memorial Donations	\$	2,390.00	\$	-	\$	-	\$	2,390.00
Parties on the Gogh	\$	535.00	\$	_	\$	_	\$	535.00
Pickleball	\$	231.36	\$	600.00	\$	505.00	\$	326.36
Pottery	\$	3,355.35	\$	7.923.00	\$	4,152.90	\$	7,125.45
Ron Reed User Fee	\$	428.94	\$	-	\$	-	\$	428.94
Scharf Advertisement	\$	5,154.51	\$	_	\$	_	\$	5,154.51
Scharf Field User	\$	1,293.50	\$	_	\$		\$	1,293.50
Scholarship	\$	2,433.98	\$	_	\$	_	\$	2,433.98
Sewing	\$	620.00	\$	735.00	\$	_	\$	1,355.00
Senior Center	\$	1,494.59	\$	13,483.00	\$	17.12	\$	14,960.47
Softball	\$	4,816.00	\$	12,895.00	\$	17,448.99	\$	262.01
Stained Glass	\$	672.90	\$	782.00	\$	1,134.70	\$	320.20
T-Ball	\$	6,470.45	\$	8,648.78	\$	7,387.16	\$	7,732.07
Tai Chi	\$		\$		\$	-	\$	-
Tennis	\$	5,065.63	\$	13,005.54	\$	13,376.35	\$	4,694.82
Tennis Court User Fee	\$	400.00	\$		\$	-	\$	400.00
Tournaments	\$	28,086.31	↓ \$	12,831.40	\$	7,122.33	↓ \$	33,795.38
Travel Teams	\$	6,944.43	↓ \$	52,443.10	↓ \$	49,505.16	\$	9,882.37
Winterfest	\$	2,142.68	\$	2,075.00	\$	2,109.80	↓ \$	2,107.88
Nature Camp	\$	280.76	.⊅ \$	2,006.47	⊅ \$	2,000.00	.⊅ \$	287.23
Salaries	ب \$	200.70	₽ \$	2,000.47	.⊅ \$	61,216.30	.⊅ \$	(61,216.30)
Credit card fees	\$	(3,342.82)	₽ \$.⊅ \$	3,634.54	⊅ \$	(6,977.36)
Civic Plus Fees	\$	(9,945.00)	₽ \$.⊅ \$	4,700.00	.₽ \$	(14,645.00)
Zumba	э \$	(9,945.00) 285.00	э \$	2,319.00	э \$	1,020.00	э \$	1,584.00
Zumba	J J	200.00	1	2,513.00	9	1.020.00	- J)	1.004.00

2023 Beechwood Golf Course Report

		Sal	es			F	Refun	ds		Total	
Item by Department, Category, and Sub- Category	Qty	Sales	Тах	Cost	Margin	Qty	Sales Re- fund	Tax Re- fund	Qty	Sales	Ta>
Golf Course Revenue	12,633	\$229,560.24		\$0.00	100.00%				12,633	\$229,560.24	
Cart Fees	12,394	\$125,809.24		\$0.00	100.00%				12,394	\$125,809.24	
Cart Fees	12,394	\$125,809.24		\$0.00	100.00%				12,394	\$125,809.24	
18 Hole Cart Fee	5,175	\$72,553.50		\$0.00	100.00%				5,175	\$72,553.50	
9 Hole Cart Fee	4,398	\$32,897.04		\$0.00	100.00%				4,398	\$32,897.04	
All-Inclusive Cart	1,438	\$0.00		\$0.00	100.00%				1,438	\$0.00	
Cart Pass - 30 Rides	35	\$11,775.40		\$0.00	100.00%				35	\$11,775.40	
Comp Cart	431	\$0.00		\$0.00	100.00%				431	\$0.00	
Special Cart	917	\$8,583.30		\$0.00	100.00%				917	\$8,583.30	
Gift Cards	1	\$1.00							1	\$1.00	
Memberships	230	\$103,000.00		\$0.00	100.00%				230	\$103,000.00	
Memberships	230	\$103,000.00		\$0.00	100.00%				230	\$103,000.00	
All-Inclusive Membership - Membership Fee	16	\$24,800.00							16	\$24,800.00	
Associate Membership - Initiation Fee	22	\$0.00							22	\$0.00	
Associate Membership - Membership Fee	22	\$15,400.00							22	\$15,400.00	
College Membership - Membership Fee	2	\$600.00							2	\$600.00	
Dependent	4	\$600.00		\$0.00	100.00%				4	\$600.00	
Family All Inclusive - Initiation Fee	1	\$0.00							ſ	\$0.00	
Family All Inclusive - Membership Fee	1	\$2,200.00							1	\$2,200.00	
Family Membership - Initiation Fee	6	\$0.00							6	\$0.00	
Family Membership - Membership Fee	6	\$7,200.00							6	\$7,200.00	
Full-Time City Employee - Membership Fee	1	\$500.00							1	\$500.00	
Junior Membership - Membership Fee	7	\$1,400.00							7	\$1,400.00	
New Member All Inclusive - Membership Fee	13	\$16,250.00							13	\$16,250.00	
Senior Membership - Membership Fee	21	\$13,650.00							21	\$13,650.00	
Single Membership - Membership Fee	24	\$20,400.00							24	\$20,400.00	

12

2023 Beechwood Golf Course Report cont'd

		Sale	es	Refunds	Total			
Item by Department, Category, and Sub-Category		Sales	Cost	Mar- gin		Qty	Sales	
Rentals-Services-Other Golf	8	\$750.00	\$0.00	100.00%		8	\$750.00	
Non Reverting Funds	8	\$750.00	\$0.00	100.00%		8	\$750.00	
Locker Fee	5	\$300.00	\$0.00	100.00%		5	\$300.00	
Pavilion Rental Fee	3	\$450.00	\$0.00	100.00%		3	\$450.00	
Green Fee	475	\$0.00				475	\$0.00	
Employee	434	\$400.00				434	\$400.00	
City Employee - 18	40	\$400.00				40	\$400.00	
Employee Round - 18	394	\$0.00				394	\$0.00	
League	2,306	\$31,243.00				2,306	\$31,243.00	
18 Hole League Fee - 18	733	\$12,367.00				733	\$12,367.00	
9 Hole League Fee - 9	1,573	\$18,876.00				1,573	\$18,876.00	
Member	4,949	\$28.00				4,949	\$28.00	
All-Inclusive Member 18 - 18	1,441	\$0.00				1,441	\$0.00	
Member Round - 18	1,359	\$20.00				1,359	\$20.00	
Regular Member Round 18 - 18	2,149	\$8.00				2,149	\$8.00	
Online	4,005	\$87,810.50				4,005	\$87,810.50	
GolfNow Hot Deal	1,266	\$0.00				1,266	\$0.00	
GolfNow Pay at Course	2,739	\$87,810.50				2,739	\$87,810.50	
Outing	1,401	\$53,502.00				1,401	\$53,502.00	
Outing Round - Outing Weekend - 18	56	\$2,240.00				56	\$2,240.00	
Weekday Outing Round - 18	732	\$26,352.00				732	\$26,352.00	
Weekend Outing Round - Outing Weekend - 18	613	\$24,910.00				613	\$24,910.00	
Public	6,055	\$137,342.50				6,055	\$137,342.50	
18 Holes - 18	1	\$24.00				1	\$24.00	
18 Holes - 3rd of July AM - 18	33	\$1,122.00				33	\$1,122.00	
18 Holes - 3rd of July Twilight - 18	19	\$380.00				19	\$380.00	
18 Holes - 4th of July AM - 18	50	\$1,700.00				50	\$1,700.00	
18 Holes - 4th of July Twilight - 18	6	\$110.00				6	\$110.00	
18 Holes - Labor Day AM - 18	27	\$918.00				27	\$918.00	
18 Holes - Labpr Day Twilight - 18	2	\$40.00				2	\$40.00	
18 Holes - Memorial Day AM - 18	6	\$204.00				6	\$204.00	
18 Holes - Memorial Day Twilight - 18	4	\$80.00				4	\$80.00	
18 Holes - Weekday - 18	784	\$18,567.00				784	\$18,567.00	
18 Holes - Weekday Twilight - 18	313					313	\$5,347.00	
18 Holes - Weekend - 18	1,387	\$47,126.00				1,387	\$47,126.00	
18 Holes - Weekend Twilight - 18	409	\$8,279.00				409	\$8,279.00	
9 Holes - Weekday - 9	721	\$11,537.00				721	\$11,537.00	
9 Holes - Weekend - 9	312					312	\$6,835.00	
City Tournament - 18	1	\$1,500.00				1	\$1,500.00	
Golf Now Round - 18	1,042	\$19,395.50				1,042	\$19,395.50	
Wednesday Special - 18	938					938	\$14,178.00	

2023 Beechwood Golf Course Report cont'd

		Sale	es		Refunds		Total	
Item by Department, Category, and Sub-Category	Qty	Sales	Cost	Mar- gin		Qty	Sales	

Regular	56	\$2,388.00			56	\$2,388.00	
High School Tournament Round - 18	3	\$1,752.00			3	\$1,752.00	
High School Tournament Round 2 - 18	53	\$636.00			53	\$636.00	
Specials	2,787	\$42,624.68			2,787	\$42,624.68	
BOGO Comp Round 18 Holes - Comp Round - 18	434	\$333.00			434	\$333.00	
Men's Club Special - 18	205	\$4,461.00			205	\$4,461.00	
Weekday Fall Special - 18	263	\$4,466.00			263	\$4,466.00	
Weekday Junior - 18	152	\$1,520.00			152	\$1,520.00	
Weekday Senior - 18	1,291	\$23,359.00			1,291	\$23,359.00	
Weekday Spring Special - 18	241	\$4,067.00			241	\$4,067.00	
Weekend Fall Special - 18	125	\$2,740.00			125	\$2,740.00	
Weekend Spring Special - 18	76	\$1,678.68			76	\$1,678.68	

\$584,898.92

Sales between Jan 1-Mar 2 on previous POS System

						Total	\$	12.430.00
_ocker Fee (Non Reverting)	3	\$	180.00				\$	180.00
		Ψ	2,200.00				\$	2,200.00
Membership Family All Inclusive	1	¢	2,200.00				¢	2,200.00
Membership Dependents	1	\$	150.00				\$	150.00
Membership All Inclusive	2	\$	3,100.00				\$	3,100.00
Membership Junior	2	\$	400.00				\$	400.00
Membership Senior	2	\$	1,300.00				\$	1,300.00
Membership Single	6	\$	5,100.00				\$	5,100.00

LESS NON REVERTING

LESS TEST TRANSACTION

GRAND TOTAL

\$930.00

\$1.00


\$596,397.92

2023 General Fund

PARK DEPARTMENT

BOAT DOCKING CONCESSIONS	
Fay's Marina (Stone Lake)	\$4,135.00
Huber's Marine, Inc. (Pine Lake)	\$11,901.00
SUB TOTAL	\$16,036.00
BEECHWOOD	
GOLF COURSE	
Daily Ticket Sales Season Passes	\$355,337.68 \$115,250.00
Carts	\$125,809.24
SUB TOTAL	\$596,397.92
CIVIC AUDITORIUM	
CHAIR SALES	\$ 4,622.79
2022 GRAND TOTAL GENERAL FUND REVENUE	\$545,328.56
2023 GRAND TOTAL GENERAL FUND REVENUE	\$617,056.71
	\$71,728.15





2023 Recreation Statistics

The following information represents program registration and participation, as well as facility and field use for the varied leisure time activities with the city of La Porte.

the varied le	isure time	activities with the city of	La Porte.	
	<u>2022</u>		<u>2023</u>	
<u>Beach (Stone Lake)</u>				
Attendance during guarded hours	11,298		9,741	
Beach Family Section Only	5,391		5,952	
Beach Adult Section Only	5,907		3,789	
Baseball Summer League				
Major League (Ages 11-12)	63	(5 teams)	60	(5 teams)
Games Per Team	12		12	
Minor League (Ages 9-10)	73	(6 teams)	65	(5 teams)
Games Per Team	12		12	
Rookie League (Ages 7-8)	110	(9 teams)	115	(9 teams)
Games Per Team	10	· · · ·	10	
Junior League (Ages 13-15)	50	(4 teams)	43	(3 teams)
Games Per Team	12	(12	· · · · · ·
<u>Baseball Fall League</u>				
Major League (Ages 10-11)	49	(4 teams)	50	(4 teams)
Games Per Team	10	· · · ·	10	. ,
Minor League (Ages 8-9)	58	(5 teams)	48	(4 teams)
Games Per Team	10	,	10	, , , , , , , , , , , , , , , , , , ,
Junior League (Ages 13-15)	56	(5 teams)	43	(3 teams)
Games Per Team	10	()	10	· · · · · ·
Youth Softball Summer League				
Pitch Perfect (Ages 7-9)	58	(4 teams)	57	(4 teams)
Games Per Team	10		10	
Junior League Slow Pitch(Ages 9-12)	43	(3 teams)	38	(3 teams)
Games Per Team	12	· · · ·	12	
Senior League Slow Pitch (Ages 13-17)	44	(3 teams)	37	(3 teams)
Games Per Team	12	, , , , , , , , , , , , , , , , , , ,	12	. ,
Fast Pitch Softball - All Leagues	59	(3 age groups/3 teams)	61	(3 age groups/5 teams)
Games Per Team	12	Games per 12/14U	12	
	10	Games per 10U	10	Games per 10U
<u>T-Ball League</u>				
Boys & Girls Ages 5 & 6	194	(16 teams)	142	(12 teams)
Practices/Games Per Team	10	, , , , , , , , , , , , , , , , , , ,	10	· · · · ·
<u>Summer Tennis Lessons</u>				
Tot Registrations (Ages 4, 5, 6)	37		32	
Children Registrations (School Aged)	142		106	
Adult Registrations	13		10	
Love Plus One (Adult and Child)	11		1	
1 I				


2023 Recreation Statistics cont'd

Adult Men's Slow Pitch Softball

Registration	90	(5 teams)	60	(3 teams)
Games Per Team	12		12	
Adult Women's Slow Pitch Softball				
Registration	108	(6 teams)	100	(5 teams)
Games Per Team	12	(o tearns)	12	
Adult Coed Slow Pitch Softball				
Registration Summer League	234	(13 teams)	228	(12 teams)
Games Per Team	12		12	
Registration Fall League	216	(12 teams)	160	(8 teams)
Games Per Team	12		12	
<u>Adult Men's Basketball</u>				
Registration	218	(17 teams)	207	(15 teams)
Games Per Team	12	22-23 season	12	23-24 season
Classes, events and other	160			
Art Camp	162	10 classes - 2 sessions	147	10 classes - 2 sessions
Ballroom Couples	24	4 sessions	30	4 sessions
Barre Class	51	7 sessions	19	2 sessions
Gymnastics	0		120	17 sessions
Ice Skating Lessons	20	5 classes	35	7 classes
Nature Camp	37	2 classes - 1 session	40	2 classes - 1 session
Night Bike Ride	101	3 rides	68 11	3 rides
Pickleball Lessons	0 152			2 classes 11 sessions
Pottery Class Stained Glass	152	25 sessions (7 children)	68 16	2 classes
	10	2 classes 3 classes		7 classes
Sewing Classes Summer Playground Program	17		29 87	
	89	May 31-August 5 16 classes/sessions	87 116	June 5-August 4 8 sessions & 15 beach classes
Yoga (Civic, Beach & Sunset Classes) Kids Yoga	89 76		47	6 sessions
Zumba® Fitness	76 27	9 sessions & 3 pop ups 5 classes	47 94	7 sessions
	27	5 Classes	94	7 Sessions
<u>Totals</u>	<u>2022</u>		<u>2023</u>	
Total Program Participation	1,926		2,590	
Total Scheduled Games	214		214	

Our facilities were also utilized by multiple other organizations such as La Porte Soccer, La Porte Pop Warner and La Porte High School for both games and practices.


2023 Beechwood Recreational Statistics



	2022	2023
Junior Golf Program	60	58
PGA Junior League	12	12
City Tournament	69	83
Premier League	44	44
Howmet	30	36
Senior League	36	40
Ladies League	15	12
Couples League	55	72
Men's Club	105	117
Participation Total	426	474











Recreation Program Personnel

Ballroom Dance - Patricia Kolvek with Dance Sophistics

Barre - Rebecca Conley-Masters Ice Skating Lessons - Nicolina Caponigro Maple City Baseball - Kyle Upp Pickleball - Lori Laster Pottery - Alayna Bublitz Stained Glass - Teri Smith Sports Coordinator - Tony Drzewiecki



Zumba® - Gail Beal

<u>Art Camp</u>

 Jamie Remmel*
 Emma Moore
 Audrey Reese

 Summer Playground Program
 Morgan Livinghouse
 Payton Neely

 Kylee Matzke
 Cassandra Wright

 Öle Autor Vereige
 Gasandra Wright

Stone Lake Beach Lifeguards

Myles Aerts Abigail Allen Chloe Chezem Caiya Cooper* Lane Gage Maxwell Unger



Recreation Program Personnel cont'd

<u>Umpires</u>							
	<u>All Leagues</u>						
Matthew	Baker	Logan	Нау	David	Riffel		
Gavin	Barnhart	Keli	Нау	Jon	Rinkel		
Daniel	Bealor	Pat	Hemphill	Diane	Rudnick		
Nicole	Burke	Ed	King	Kaylee	Sams		
Jack	Carter	lsaac	Kleist	Kendall	Schaeffer		
Kira	Childress	Jenifer	Kutch	Ryan	Schmaltz		
Phil	Colburn	Rick	Lambert	John	Schymanoske		
Angie	Cripe	Megan	Lambert	Walker	Setmayer		
Hannah	Cripe	Jeremy	Lewis	Wade	Stout		
Callen	Curtis	Carter	Long	Joshua	Trim Jr.		
Patrick	Dilts	Allen	Mejan	Maxwell	Unger		
Ellis	Dunham	Taylor	Mesay	Eric	Veach		
Patrick	Fulwider	Andrew	Miller	Joe	Wagner II		
Keith	Gakle	lan	Mitchell	Malachi	Washington		
Nathan	Galinowski	Tanner	Mosley	Sydney	Watson		
Doug	Hauger	Elliott	Musial	Wyatt	Wilczynski		
		Rich	Reinhart	Matthew	Williams		

Youth Sports

Kristin Sams (Fastpitch)

Greg Warner (Junior Baseball)

Janice Wesch (Slowpitch)

<u>Basketball</u>

Xander Daley Henry Denger Miles Herrbach Savannah Lawson Colin Lawson Jack Peters Rich Reinhart Joe Wagner II



Heather Boklund*	Drew Bush	Jaidyn Maule	Don Varda
Jory Bales	Hailey Donah	Mia Mejan	Allison Zila
Denise Bealor	Logan Higley	Allison Schnick	

<u>Tennis</u>

2023 Recreational Tournaments

Adult Men's Slowpitch End of Season Tournament Adult Women's Slowpitch End of Season Tournament Adult Coed Slowpitch Softball Summer & Fall End of Season Tournaments **BPA Baseball Capital Classic BPA Border State Championship** BPA Junior League Summer & Fall Ball End of Season Tournaments BPA Major League Summer & Fall Ball End of Season Tournaments **BPA Maple City Madness Baseball Tournament** BPA Minor League Summer & Fall Ball End of Season Tournaments BPA Rookie League End of Season Tournament **BPA Super State 11U Tournament ETS Sports Bronze Battle** ETS Sports Great Lakes 8U & 12U Championship Girls Fastpitch 10U End of Season Tournament Girls Fastpitch 14U End of Season Tournament Girls Pitch Perfect League End of Season Tournament Girls Slowpitch Junior League End of Season Tournament Girls Slowpitch Senior League End of Season Tournament La Porte Invitational High School Fastpitch Tournament Men's Basketball League End of Season Tournament NSA La Porte Super World Qualifier (Men's Slowpitch Softball) NSA North World Series (Youth Girls Fastpitch) Walt Thode Holiday Baseball Classic WinterFest Coed Snowball Softball Tournament

2023 Departmental Sponsored Awards

The La Porte community has been both fortunate and blessed to have outstanding citizens who have contributed to the Department's efforts to improve the quality of life among those people we serve. These persons and their efforts have been most visible in the area of sports and more specifically, the softball and baseball programs. Whether through their efforts as volunteers or employees who have gone the "extra mile", these awards are a way of recognizing these individuals and their contributions. The following awards have been developed in their honor:

Ron Reed Mental Attitude Award given to the outstanding baseball player that has made extraordinary mental, physical and all around contribution to his team and league.

Award to Parker Welsh; Major League, Sornson's Sluggers

John R. Weeks Most Valuable Player Award presented annually to the most valuable player of the Walt Thode Holiday Baseball Classic.

Awarded to Jaden Obertein; Major League, Sornson's Sluggers

Virgil Carpenter Mental Attitude Award presented to the outstanding senior girl softball player that has made outstanding mental, physical and all around contribution to her team and league throughout the season.

Awarded to Trinity Bahar; Senior League, B&B Manufacturing

Junior Girls Softball Mental Attitude Award given to the outstanding junior girl softball player that has made outstanding mental, physical and all around contribution to her team and league throughout the season.

Awarded to Lillyanne Harner; Junior League, Kaser-Realty-Brianna Parmley

<u>Mark T. Swanson Award</u> given to the most valuable player in the Baseball League's post-season inner-city All Star Series.

Award to Caleb Sadowski; Major League, Sornson's Sluggers

<u>Chester and Beverly Grys Mental Attitude Award</u> given to the outstanding Junior Baseball player that has made exceptional mental, physical and all around contributions to both his team and the league throughout the season.

Awarded to Isaac Moyer; Junior League, Kiwanis Club

Recreational Sponsorships & Contributions

Youth Sports

The Park and Recreation Department would like to express our gratitude to the team sponsors for their generous support towards various youth sports programs throughout the 2023 Spring, Summer and Fall seasons. Many team sponsors return season after season to continue to support the community in this dedicated way. Below are those who helped fund our programs through individual team sponsorships.

Youth Baseball Team Sponsors

Ist Source Bank American Legion Post 83 Atlas Copco Banic Dentistry Barry's Photography Bosak Kia Daley Custom Carpentry Duneland Media Edward Jones FA: Kendall Snider FOP Lodge 54 Forrester Quality Tree Experts General Insurance Services Hometown Health and Wellness JL's Lawncare Kiwanis Club Knights of Columbus Kupres & Co. LLC Legion Riders Newby Lewis Kaminski & Jones LLP Rotary Club of La Porte Sons of the American Legion Sornson Family Trust Fam Concessions Vanair VFW Post 1130 Winndeavor, LLC

Youth Softball Team Sponsors

Andersons Automotive B & B Manufacturing Barry's Photography Cali Rose Lawncare Cashmer, Inc. Circle R Mechanical Flawless Finish FOP Lodge 54 JL's Lawncare K.L. Group Kabelin Ace Hardware Kaser Realty - Brianna Parmley Kiwanis Club of La Porte Rassel Family Chiropractic Center Shoffner and Shoffner, LLP

T-Ball Team Sponsors

Sornson Family ASM Mechanical Steiner Homes Danny's Fireworks Barry's Photography Lakeside Barber Shop Cali Rose Lawncare Door Village Lions Club Atlas Copco

Recreational Sponsorships & Contributions Adult Sports

The Park and Recreation Department would like to express our gratitude to the team sponsors for their generous support towards continued activity within the adult community through softball and basketball team sponsorships throughout the 2023 seasons. Below are those who helped to fund our programs through individual team sponsorships.

Softball Team Sponsors:

Archies Carpet Town & Whitehorse **CLH CPAs & Consultants** Coldwell Banker Creekside Fayettes Four Winds H&G Plumbing & Heating JJ's Side Out Bar & Grill, LLC Liberty Bible & Assembly of God Nowhere Bar & Grill Ohana Sewer and Drain Ringers Sports Bar & Grill Inc. Tri-Star Garage Door Twisted Tiki Yacht Brite





Basketball Team Sponsors:

Atomic Fireworks Casey's Lanes Karahtess Clothing Kolar Roofing La Porte Seamless Gutter St. Andrew's Products Team 150 Twisted Tiki



Schedule of events:

Free Ice Sculpturing Demonstrations

Ice Fishing Derby presented by De Camp Band of Brothers

Snowball Softball Coed Tourney

Free Gymnastics for Kids Class

Free Frosty's Frozen Bike Ride

Free Glow in the Dark Scavenger Hunt

Pancake Breakfast presented by Kiwanis Club of La Porte and benefiting La Porte County 4-H

Free Ice Skating at the Downtown La Porte Ice Rink

Free Horse Drawn Wagon Rides

Free Snow Art at Luhr Park Nature Center presented by LaPorte County Parks



Thank you 2023 WinterFest Sponsors: City's Pure Ice Full Tilt NIPSCO Huber's Marine











NIPSC

Rely on it. rce.

GROUP

Reinvent Your Future

Bank

SINCE 1980

LOCHMUELLER



A NiSource Company

Abonmarche Accurate Castings Buffalo Wild Wings/Drift Comcast General Insurance Services **Rieth-Riley IBEW Local 531** Kaiser Auto

Larson-Danielson Construction Newby, Lewis, Kaminski & Jones Northwest Health East Shore Preserve Townhomes on Fishtrap Lake T-Bone's Pier 11/Pine Lake Rentals

Thank you **Sponsors**



Huber's Marine Kabelin Ace Hardware La Porte Seamless Gutter MC Doors Nova Basement Systems Peerless Midwest **NIES Engineering**








Volunteers

Tim	Bealor
Ronnie	Jones
Joseph	Lukac
Ireland	Albin
Christian	Alexander
Jason	Allen
Mandy	Altman
Nathan	Badger
Mandy	Bahar
Ryan	Baker
Renee	Bays
Jon	Beal
Tim	Bealor
Maury	Blair
Matt	Bootcheck
Shay	Bozetarnik
Kari	Brinsfield
Jared	Bukowski
Stephanie	Cain
Jack	Carter
Chase	Coburn
Alicia	Combs
Nate	Combs
John	Cosich
Brian	Crail
Carl	Cunningham
David	Daisy
Matt & Tara	Daley
Xander	Daley
Christopher	Decker
Brenda	Dilts
Patrick	Dilts
Dalton	Euler
Ryan	Fick

Robert Freeman Keith Gakle Nathan Galinowski Lisa Galvas Jordan Goschiak Nickelous Gothard Chas & Sam Grott Darrell Grott Gualito Miguel Aaron Harner Eric & Lindsay Heckman Jason Hlinovsky Chris Hoffman Fred Hoffmaster Ralph Hooper Sandi Howard Larry Howard Lawrence Howard Don Hufgard Rickie Jones William Joseph David Keeton Michael Kender Justin Kleine Dustin Kling Nicole Kowalski Raymond Kowalski Kramer Corey ΤJ Kupres Jennifer Kutch Tammy Laine Cory Lambert Rick Lambert MaKenna Langager

Nicole Langager Sarah Lemley Steve Lemley Lockhart Mark James Logan Erica J Lukac Brendan Maas Jayson Maas Jemini Mason David McClellan Levi McDowell Tim McIntosh Metheny Ray Miller Ashley Miller Taylor Nate Mills Patricia Moore John Morgan Andrew Morgan Josh Neal Dennis Nelson Novak Sarah Tom Obertein Brandon Pawloski Brad Pendleton Valerie Pickford Puckett Amie Tom Puckett Andrew Pumrov Brian Rain Jessica Rain Kristin Ramos Sarah Ransom Kalli Ratz

Michael Rejak Tim Richardson Rinkel Jon Austin Risner Brian Rock Michael Rucker Diane Rudnick Yahir Ruiz Chris Sadowski Justin Sams Kristin Sams Keith Schlamadinger Schulyer Patrick John Schymanaske Dustin Simcoe Mike Sims Rhaendi Sims Cindy & Steve Skalka Ryan Slucter Snider Kendall Kris Staats Scott Strandberg James Sullivan Adam Swarthout Jeremy Thompson Brian Tucker VanSickle Taylor Eric Veach Nate Wade Christopher Wallen Nate Ward Greg Warner Eric Wathen Mark Watson Sade Williams Ashley Wiltfong Wiltfong Steve





2023 Park Board Attendance

	Mr. Feikes	Mrs. Messacar	Mr. Ault	Mrs.Ellison	Mrs. Bealor	Mr. Huelat	Mrs. Feikes
January	X	X	x	x	X	X	x
February	X	X	x	x			x
March	X	X	x	x	x	X	x
April	X		x	x	x	X	x
Мау	X	x	x	x	x	X	x
June	X	x			X		x
July	X	x	x	x	X		x
August	X		x	x	X	X	x
September	X	x	x	X	x	X	
October			x	X	x	X	x
November	X		x	x	x		x
December	X	x		x	x	x	x





2023 Contributions

Contributions no matter how large or small, enable the Department to go "the extra step" in different aspects to provide to the community. Whether those gifts are cash contributions, needed equipment or services, this "spirit of generosity" allows La Porte's citizens a chance to experience La Porte's quality of life through the park system.

Health Foundation of La Porte

Activity Center for Older Adults Downtown La Porte Ice Rink Summer Playground Program Fox Park Improvements

La Porte County CVB

Downtown La Porte Ice Rink

La Porte Park Foundation

Downtown La Porte Ice Rink Kesling Park Walking Trail and parking lot renovations Fox Park Basketball Goals Stone Lake Beach Access Mats

Urban Enterprise Association

Downtown La Porte Ice Rink Fox Park Improvements

Indiana Department of Natural Resources

Stone Lake Boat Launch parking lot and launch renovations

Park Benches made in memory of

Julie Owen

Pam Barber Steele